












2025 – North America – 60 Hz.

Brochure

Wilo Data Center Industry Solutions





About Wilo USA

WILO USA LLC, a subsidiary of WILO SE, is one of the world's leading manufacturers of pumps and pump systems for building services, the entire water management chain, and industry. Based in Dortmund, Germany, WILO SE is increasingly moving away from being just a supplier of components and moving toward being a system supplier. Wilo provides products, systems and solutions.

Wilo has an in-depth understanding of the future global development trends, and constantly introduces new products and new technologies to respond to these trends. We are constantly concerned about globalization, urbanization, climate change, energy scarcity, water scarcity, technological advancement and digitalization. These trends are closely related to our daily life and are extremely important to the development direction of our products.













WILO SOLUTIONS FOR DATA CENTER.

A data center is the backbone of modern information technology infrastructure, serving as a centralized location where computing and networking equipment are housed, managed and interconnected. These facilities are essential for storing, processing and distributing vast amounts of digital data critical to business, governments and individuals worldwide. However, the sheer volume of equipment generates significant heat, necessitating efficient cooling systems to maintain optimal operating conditions.

This is where Wilo plays a crucial role in data center cooling by facilitating the circulation of chilled water through cooling towers or direct-to-chip liquid cooling systems. Wilo has been deeply involved in the data center industry and has continued to innovate. Focusing on the core goals of green and energy saving, Wilo has developed a series of products and solutions to meet the needs of data centers, from high-efficiency pumps to intelligent pumps, from intelligent units to prefabricated hydraulic modules.





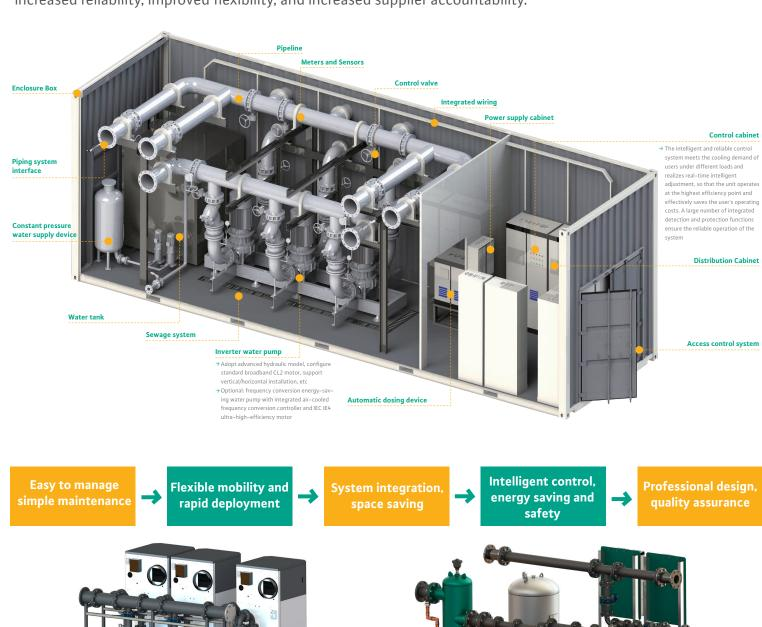




Prefabricated Hydraulic Module Solutions The best choice for rapid deployment in the data center

A prefabricated hydraulic module is a pre-designed, assembled and integrated, and pre-tested data center physical infrastructure system (including pumps, control cabinets, pipeline valves, automatic dosing devices, automatic water replenishment, etc.) Plug and Play" modules are shipped to the data center site.

Prefabricated modular solutions offer many benefits, including time savings, space savings, simplified planning, increased reliability, improved flexibility, and increased supplier accountability.





wilo®



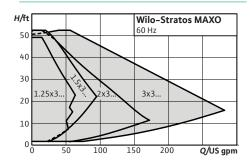






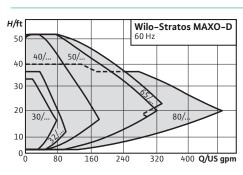
Wilo-Stratos MAXO

High-Efficiency Smart Circulators



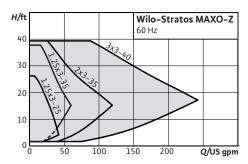
Wilo-Stratos MAXO-D

High-Efficiency Dual Smart Circulators



Wilo-Stratos MAXO-Z

High-Efficiency DHW Smart Circulators



Application

- → Hot Water Heating Systems
- → Air Conditioning Systems
- → Closed Cooling Circuits
- → Industrial Circulation Systems

Application

- → Hot Water Heating Systems
- → Air Conditioning Systems
- → Closed Cooling Circuits
- → Industrial Circulation Systems

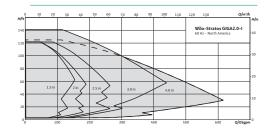
Application

- → Drinking Water
- → Domestic Hot Water Circulation Systems
- → Hot Water Heating Systems
- → Air Conditioning
- → Closed Cooling Circuits
- → Industrial Circulation Systems



Wilo-Stratos GIGA2.0-1

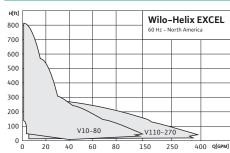
Smart Glanded In-Line Pumps





Wilo-Helix EXCEL

High-Efficiency Multistage Pumps

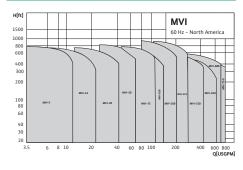






MVI

High-Pressure Vertical Multistage Centrifugal Pumps



Application

- → Hot Water Heating Systems
- → Industrial Circulation
- → Closed Cooling Circuits → Air Conditioning Systems
- → Solar
- \rightarrow Geothermal

Application

- → Water Supply and Pressure Boosting
- → Process Water
- → Pressure Washing Systems/Sprinkling Systems
- → Industrial Circulation Systems

- → Cooling Circuits & Condensate Return
- → Agriculture/Irrigation

- → Water Supply
- → Pressure Boosting
- → Industrial Circulation Systems
- → Process Water
- → Cooling Water Circulation Systems
- → Washing Systems
- → Irrigation











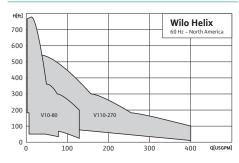






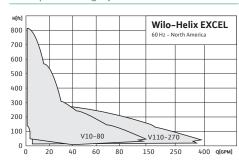
Wilo-Helix V

High-Pressure Vertical Multistage Centrifugal Pumps



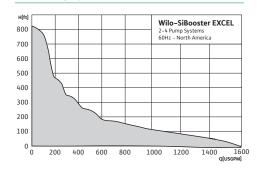
Wilo-Helix EXCEL Complete

High-Efficiency, ECM Driven, Single-**Pump Boosting Systems**



Wilo-SiBooster EXCEL

High-Efficiency, ECM Driven Pressure-**Boosting Systems**



Application

- → Water Supply
- → Pressure Boosting
- → Condensate Return
- → Boiler Feed
- → Washing/Sprinkling
- → Process Engineering
- → Cooling Circuits

Application

- → Water Supply
- → Pressure Boosting
- → Cooling Systems
- → Boiler Feed
- → Pressure Washing
- → Irrigation

Application

- → Water Supply
- → Pressure Boosting
- → Agriculture
- → Washing/Sprinkling Systems
- → Cooling Circuits
- → Condensate Return









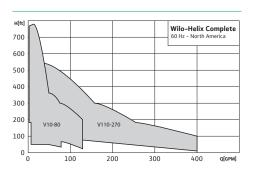






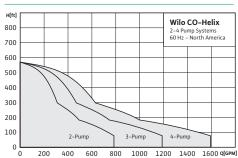
Wilo-Helix Complete

1 Pump Pressure-Boosting Systems



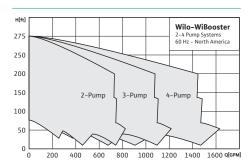
Wilo-CO-Helix

2-4 Pump Pressure-Boosting Systems



Wilo-WiBooster

2-4 Pressure-Boosting Systems



Application

- → Water Supply
- → Pressure Boosting
- → Condensate Return
- → Boiler Feed
- → Washing/Sprinkling
- → Process Engineering → Cooling Circuits
- - → Cooling Circuits

→ Agriculture

→ Condensate Return

→ Washing/Sprinkling Systems

→ Pressure Boosting

- → Water Supply
- → Pressure Boosting
- → Agriculture
- → Washing/Sprinkling Systems
- → Cooling Circuits
- → Condensate Return







Genius

Vertical Multi-Stage Pumps

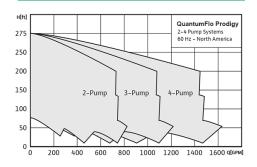


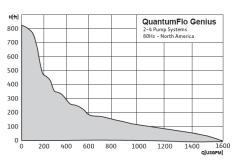




Prodigy

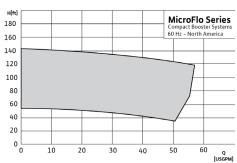
End Suction Pumps Mounted Vertically or Horizontally





MicroFlo

High Efficiency Compact Booster



Application

- → Water Pressure
- → Pressure Boosting
- \rightarrow Agriculture
- → Washing/Sprinkling Systems
- → Cooling Circuits
- → Condensate Return

Application

- → Water Pressure
- → Pressure Boosting
- \rightarrow Agriculture
- → Washing/Sprinkling Systems
- → Cooling Circuits
- → Condensate Return

Application

- → Water Pressure
- → Pressure Boosting



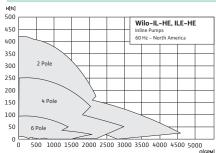






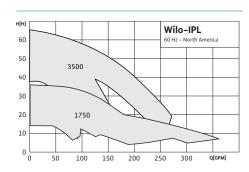
Wilo-IL-HE, ILE-HE

Best-in-Class, High-Efficiency In-Line Pumps



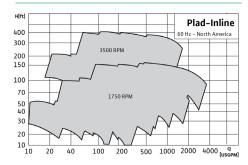
Wilo-IPL

Inline Pumps



Plad Inline

Vertical Inline Centrifugal Pumps



Application

- → Hot Water Heating Systems
- → Closed Cooling Circuits
- → Air Conditioning
- → Industrial Circulation
- → Solar
- → Geothermal

Application

- → Hot Water Heating Systems
- → Closed Cooling Circuits
- → Air Conditioning
- → Industrial Circulation
- → Solar
- → Geothermal

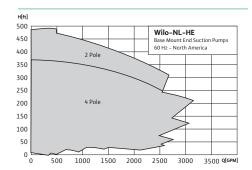
- → Hot Water Heating Systems
- → Closed Cooling Circuits
- → Air Conditioning
- → Industrial Circulation
- → Solar
- → Geothermal





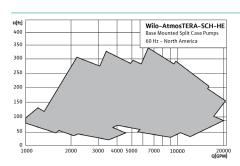
Wilo-NL-HE

Base Mounted End Suction Pumps



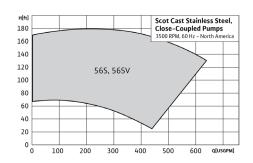
Wilo-Atmos TERA-SCH-HE

Base Mounted Split Case Pumps



Scot Classic Cast Stainless Steel. **Close-Coupled Pumps**

Models: 56S – NPT or Victaulic fittings



Application

- → Heating and Cooling Systems
- → Air Conditioning
- → Municipal Water Supply
- → Pressure Boosting
- → Raw Water Intake
- → Irrigation/Agriculture
- → Industrial Process

Application

- \rightarrow HVAC
- → Water Supply
- → Process

Application

- → Booster Systems
- → Chillers
- → Data Centers-CDU
- → Process Cooling Water
- → Induction Heating / Cooling Water





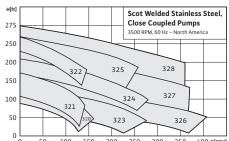






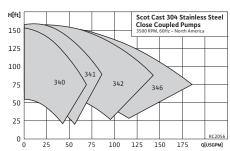
Scot Welded Stainless Steel, Close-**Coupled Pumps, 3500 RPM**

Models: 320 Series



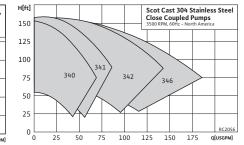
Scot Elite Cast 304 Stainless Steel, **Close- Coupled Pumps, 3500 RPM**

Models: 340 Series



American-Marsh 300 Series REI

Vertical Inline End Suction Pumps



Application

- → Booster Systems
- → Chillers
- → Plastic Injection Molding
- → Process Cooling Water
- → Dishwashing Equipment
- → Induction Heating / Cooling Water → Potable Water

Application

- → Booster Systems
- → Chillers
- → Injection Molding Cooling
- → Process Cooling Water
- → Dishwashing Equipment
- → Induction Heating / Cooling Water → Potable Water

American-Marsh 300 Series REC, REF, REI 500 400 300 200 100 Q[GPM] 1800 9000

Application

H[ft]

- → Agriculture & Irrigation
- → Commercial
- → Industrial
- → Municipal
- → Circulation
- → Booster
- → HVAC





American-Marsh 300 Series REI

Vertical Inline End Suction Pumps



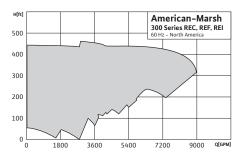
American-Marsh 340 Series HD

Double Suction Split Case Pumps



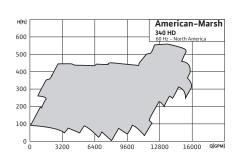
American-Marsh 500 Series FP-VT

Vertical Turbine Fire Pumps



Application

- → Agriculture & Irrigation
- → Commercial
- → Industrial
- → Municipal
- → Circulation
- → Booster
- → HVAC



Application

- → Circulation
- → Booster
- → HVAC
- → Transfer
- → Cooling Tower
- → Agriculture & Irrigation



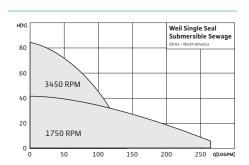
Application

→ Fire Protection



Weil Single Seal Submersible Sewage Pumps

Series 2400



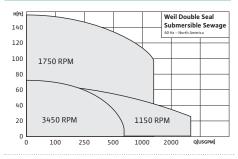
Application

- → Below Ground Vaults
- → Effluent & Wastewater
- → Clear and Grey water with solids, ideal for sewage pits



Weil Double Seal Submersible Sewage Pumps

Series 2500



- → Passes sewage/solids up to 4" diameter for use in sanitary, wastewater, effluent process fluids
- → Vaults and pits, stormwater/runoff, flood





WILO USA LLC +1 262-204-6600 www.wilo-usa.com info.us@wilo.com

wilo[®]