





SAP Ariba Supplier Lifecycle and Performance

User Manual: create SAP Business Network Account and answer Wilo registration questionnaire



Introduction

Our aim is to consistently drive forward digitalization. As part of this, procurement processes should also become simpler and more efficient. SAP Ariba is our central network for data exchange and collaboration between suppliers and Wilo.

SAP Ariba is a cloud-based online Procurement tool for businesses, that allows you to manage all of your procurement processes and information in one place.

SAP Ariba Supplier Lifecycle and Performance (SLP) will help Wilo to integrate, qualify, segment and manage suppliers.

- · Provision of data in the cloud
- Integration with other SAP-Ariba solutions, such as bidding or contract management
- Self-Service-Portal for suppliers to maintain data
- Supplier qualification and supplier segmentation

Suppliers which already have a business relationship with Wilo are gradually invited to the respective roll-out for onboarding.

Depending on the use of the SAP Business Network, suppliers have two options for using the Network

- Standard Account (free of charge)
- Enterprise Account (chargeable)

For Support: What is the difference between Enterprise and Standard accounts? (ariba.com)

For further information, please check: <u>SAP Business Network for Suppliers | Enterprise Account</u>





FAQs

• What is SAP Business Network?

SAP Business Network is a digital platform for e-commerce documents, where documents between buyers and suppliers, such as purchase orders, invoices, catalogs, RFQs and proposals are exchanged. It is a part of solution called SAP Business Network.

• What infrastructure do I need to use the SAP Business Network?

• A regular Internet connection and a web browser are the only requirements

How safe is the SAP Business Network? Is my information protected?

• The SAP Business Network uses Secure Hypertext Transfer Protocol (HTTPS) for all communication between procurement applications, suppliers, and the SAP Business Network. If you have any suspicion that your account has been compromised, please contact the SAP Business Customer Support via the Help Center.

Can we use the same account for two different entities?

• Every legal entity must have their own SAP Business ANID. You are also able to manage multiple accounts in an account hierarchy. Administrators: For each account, you can have only one account administrator, but the account administrator can provide access to multiple users. All users from your company have their own Username and Password to access the account. Read more here.

• I already have an existing SAP Ariba account, do I need to register again?

• Yes, you need to click on the registration link in the invitation email from SAP Ariba, log in with your existing user data and then fill out the WILO specific registration form.

• For which services on SAP Ariba do I need to pay as a supplier?

• The registration and supplier management as well as the tender process are free of charge. For further information, please check the <u>Vendor Interaction</u> <u>portal</u>.



This process step involves SAP Business Network account creation and Wilo SE registration questionnaire completion.

To complete the registration, you will receive a system generated invitation by E-Mail on behalf of the WILO buyer and you will be requested to follow through the process.

- 1. Open your E-Mail Inbox
- 2. Open the E-Mail
- 3. Start the registration process by clicking on Click Here



Register as a supplier with WILO SE

Dear Sonja Meier,

you were invited to register to become a supplier with WILO SE.

WILO SE uses SAP Business Network to manage its sourcing and procurement activities and to collaborate with suppliers.

Start by creating a free of charge account with SAP Business Network or if **Test Supplier GmbH** already has an account with SAP Business Network, sign in with your username and password.

Click Here to sign in or create a new account.

Sincerely,

The WILO Procurement Team

You are receiving this email because your customer, WILO SE, has identified you as the appropriate contact for this correspondence. If you are not the correct contact, please contact WILO SE.

Offices | Data Policy | Contact Us | Customer Support

Powered by SAP Ariba



If your company already have an SAP Ariba Business Network Account, please click on

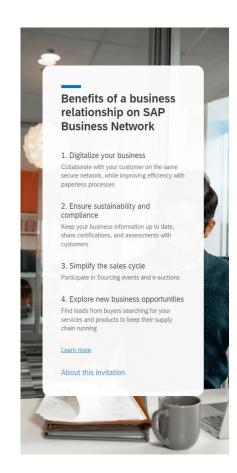
Use existing account

If your company do not have an SAP Ariba Business Network Account, please click on

Create new account

You have also the option to check if your company is registered in SAP Business Network. Click on

Review accounts





Connect with WILO SE on SAP Business Network to collaborate.

Invited by WILO SE-TEST

We found existing accounts based on the information in the invite. Please review.

on last saved: Just now



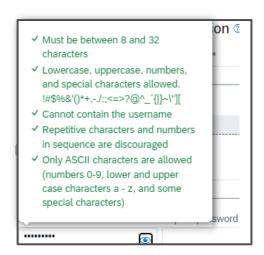
© 2021 SAP SE or an SAP affiliate company. All rights reserved. Privacy Statement Security Disclosure Terms of Use ① Help

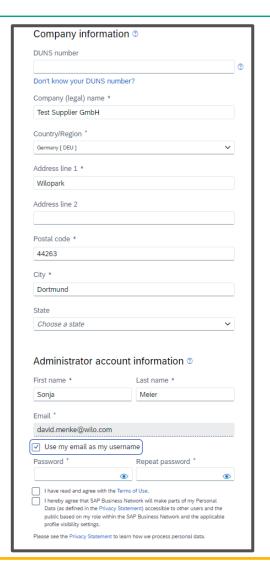


Enter all mandatory information and create your own password and repeat it.

Please respect the password policy and click on:

Create account



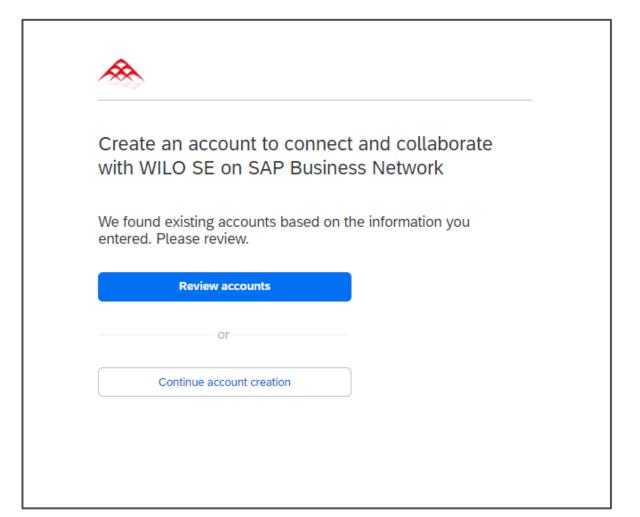




SAP will check if similar accounts already exists in SAP Business Network.

If yes, you have the option to review these accounts or you can skip this step by clicking on:

Continue account creation





Please confirm your E-Mail address.

Check your E-Mail Inbox, open the Mail and click the button: Confirm email

Confirm email

Please confirm your email address

Check your email at **@wilo.com** and follow the steps in the email to confirm your email address in the next **72 hours**.

> If you did not receive the email:

Confirm your email

Thank you for joining SAP Business Network. To finish signing up, you just need to confirm that we have the correct email.

Confirm email

Link expires: Saturday, Sep 07, 2024, 06:40 AM PDT

If the link expired, login to proposals.seller.ariba.com and click "Resend". You will then receive another confirmation email.

If you are unable to access the page, copy the link below and paste it into your web browser: https://service.ariba.com/Authenticator.aw/ad/confirmEmail?
key=5Brezfn8NliCKUBqsSOU04Waso4ijYrX&anp=Ariba&app=Sourcing



In next step, you have the option to enter some further information according to your product portfolio and the service location you can deliver to.

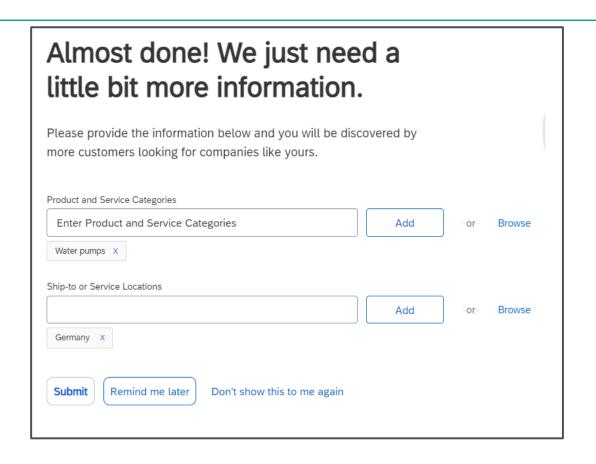
You have two options to go on

1) Click on: **Submit** Submit

2) Click on: Remind me later

Remind me later

You will be forwarded to the next page, where you can find the Wilo Registration questionnaire.





To answer the Wilo Registration Questionnaire

- 1. Navigate to: Registration Questionnaire Area
- 2. Click on: Supplier Registration Questionnaire





Now, we kindly ask you to fill the Wilo Registration Questionnaire. All fields marked with a red star are mandatory information.

Mandatory information are:

- Telephone Number
- E-Mail address for purchase orders
- E-Mail address for accounts receivable
- Bank information
- Tax information

Please click on: Submit Entire Response

Submit Entire Response

You will be informed if your response has been submitted successfully.

✓ Your response has been submitted. Thank you for participating in the event.

Your registration is now in approval. After approval, Wilo can invite you to participate to the compliance and qualification process.

