

#### **Product brochure**

### Wilo-Rexa SOLID-Q with Nexos Intelligence

The intelligent system solution for a smart sewage pump station







### Innovations for a more effective future

### Our water management solutions



#### Our promise to you

Wilo is a premium supplier of pumps and pump systems for building services, water management and industrial applications. With over 7,700 employees across more than 60 countries, Wilo develops more than just products, systems and services that assist you effectively in your daily work. "Pioneering for You" is our lasting commitment to clear customer focus, unrelenting pursuit of quality and an expression of our special passion for technology.

#### **Sustainably better**

In times of scarce natural resources companies continue to face new challenges: responsibly handling the water as a dwindling resource, more stringent specifications and statutory stipulations as well as a continuously growing global population. In an effort to overcome these challenges, you are forced to optimise your processes and operative efficiency using smart technologies.



#### More is more: in-depth digital content

Our added bonus for you: each product image bearing the AR icon in this brochure can be scanned using the Wilo-Assistant app AR scanner. Simply scan the product photo with your smartphone's camera — and find out more about our products and solutions.

We aspire to offer you sustainable, user-friendly and high-performance solutions that are ahead of their time. We work closely with our customers to create innovative products and systems that perfectly match their requirements and are rounded off with convenient services. The result is integrated solutions you can rely on at all times.







Download the Wilo-Assistant app.







Launch the Wilo-Assistant app, tap on the AR logo and scan the content with your smartphone camera.

### The future of sewage transport is smart

### Our digital networks set new benchmarks

#### Your challenge

Pumping untreated sewage is an increasingly demanding task for sewage pump station operators: in sewage systems, the proportion of solid matter and retention time in the network are increasing; and the pumped fluids are becoming more aggressive and problematic. Sewage, sludge and sludge water as well as abrasive or fibrous fluids have to be reliably and efficiently transported at different flow

rates and delivery heads. Our products are characterised by operational reliability, energy efficiency and connectivity. A long service life and intelligent control systems as well as pump and pump system networks are gaining significance to guarantee sewage pump stations are operated as cost-efficiently as possible.





Connectivity




Operational reliability



**Energy efficiency** 

#### Our solution

As a solutions provider, Wilo offers a unique system solution for smart sewage pump stations. The Wilo-Rexa SOLID-Q with Nexos Intelligence is characterised by its outstanding operational reliability, energy efficiency and connectivity in combination with digital interfaces and adaptable functions. This is how we sustainably boost convenience and efficiency as part of your day-to-day activities.



## Intelligence for your sewage pump station

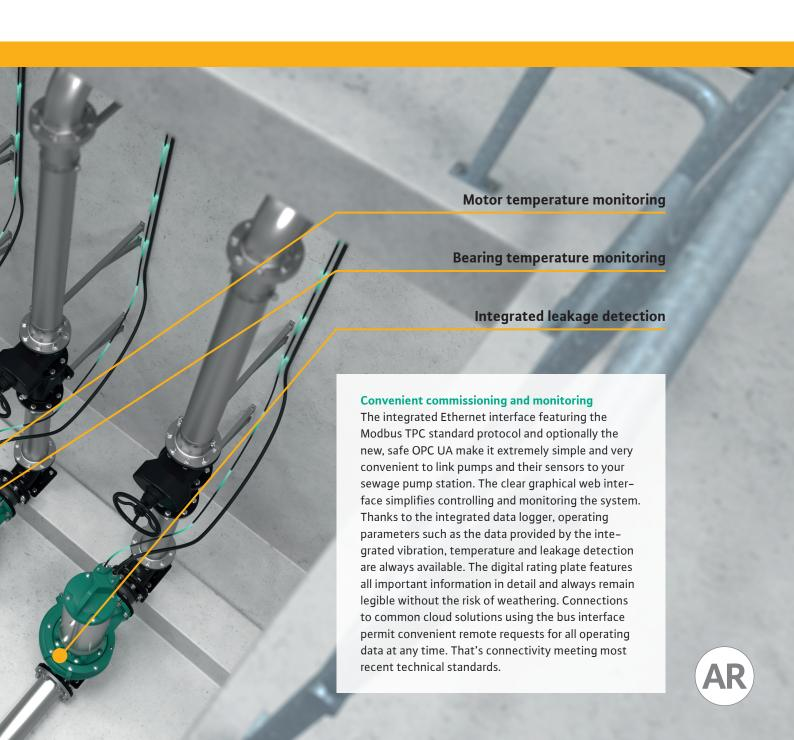
## Convenience and connectivity in a single solution

Thanks to Wilo-Rexa SOLID-Q you bring the future to your sewage pump station. The reason: it merges convenience and connectivity in a single solution. In this process, it is always reliable, safe and highly efficient thanks to new

motor and hydraulics technologies as well as the integration of the most recent networking systems.







## Nexos LPI: intelligently boost operational reliability

# The optimal solution for smart sewage pump stations


With the Wilo-Rexa SOLID-Q featuring Nexos Intelligence you will make your sewage pump stations significantly smarter and ready for the future. Thanks to Nexos LPI (Nexos Lift Pump Intelligence) development level you

benefit from additional connectivity and smart functions that make operation significantly safer and your working day more convenient.





Operational reliability



## Nexos LSI: systematically boost your energy efficiency

## The smart solution with integrated multi-pump control

The Wilo-Rexa SOLID-Q with Nexos Intelligence is the most efficient system solution for your smart sewage pump station. Thanks to their patented energy efficiency algorithms featuring Nexos LSI (Nexos Lift System Intelligence) development level, they guarantee

energetically optimised pump operation without additional external control systems. The system merges all benefits of other Wilo-Rexa SOLID-Q development levels and additionally offers you significant advantages making it a uniquely efficient, operationally reliable and convenient solution.



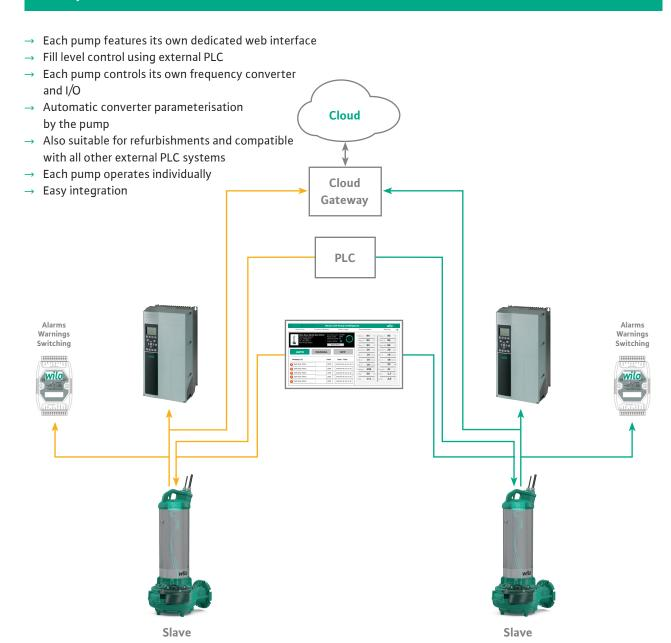




## Wilo-Rexa SOLID-Q at a glance

All important information about our solution

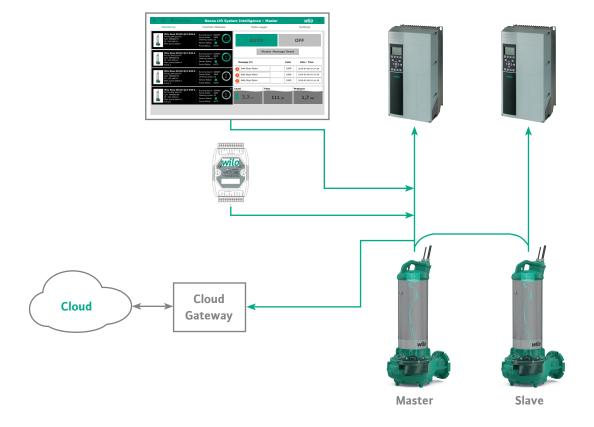
### Nexos LPI for systems with external control



Development levels at a glance		
	Nexos LPI (Lift Pump Intelligence)	Nexos LSI (Lift System Intelligence)
Integrated Ethernet interface	√	√
Integrated vibration monitor	√	$\checkmark$
Integrated online interface for control and visualisation	√	√
Integrated data logger	√	√
Digital rating plate	√	√
Internal sensor connection	√	√
Integrated frequency converter control	√	√
Intelligent clogging detection with automatic cleaning function	√	√
Integrated redundant master-slave system control		√
Intelligent optimisation of energy efficiency		√

### **Nexos LSI**For systems **without external control**

- → Nexos system checks the fill level
- → Master pump controls up to three additional pumps
- → Each pump controls its own frequency converter
- → One master online interface plus individual interfaces
- → No additional PLC control system required
- → Comprehensive automatic modes



# Our answers to your questions:

# Smart solutions by Wilo

#### **High degree of connectivity costs**

#### Our solution:

#### easy to integrate into a network (Nexos LPI, Nexos LSI)

Ethernet-based communication has long since become a standard: faster transfers and more convenient networks facilitate system operation. Thanks to the Ethernet interface in the pump you take the control level to the field. Reduce wiring costs and route all sensor signals using a bus connection without additional evaluation units. Consequently your sewage pump station is simply kept up to date.

#### Complex handling

#### Our solution:

#### straight-forward, intuitive pump control (Nexos LSI)

Nexos LSI provides the full functionality of a multi-pump control system in the pump. In this process, one pump manages up to three additional units and controls the pumping station in automatic mode without the need for an additional PLC in the switch cabinet. As a result, the control system features the same redundancy level as the pumps: If the master pump malfunctions, a different pump automatically takes over system control. The fully graphical online interface enables intuitive operation using the PC's Internet browser or a touch panel — simple and secure, on site or remotely.



#### Frequently clogged pumps

#### Our solution:

### self-cleaning and intelligent hydraulics properties (Nexos LPI, Nexos LSI)

Special impeller geometry featuring a carved blade centre and retracted inlet edge in conjunction with the connection to the discharge groove in the suction port guarantee self-cleaning properties for fibrous materials. At particularly high loads the integrated clogging detection delivers additional reliability thanks to hydraulics-specific cleaning cycles: costly downtime is reduced to a minimum.




#### System energy reconditioning

#### Our solution:

#### high efficiency and high reliability (Nexos LSI)

The new Wilo-Rexa SOLID-Q sets new benchmarks for the system efficiency of sewage pump stations: the hydraulics are characterised by high efficiency and high reliability levels. The permanent magnet motor delivers maximum motor efficiency thanks to energy efficiency levels comparable to IE5, even at partial load. Nexos Intelligence uses a patented algorithm to always adopt the ideal pump speed for the applicable energy levels as part of the system characteristics to minimise unnecessary loss caused by pipe friction.




#### Versatile operating conditions

#### Our solution:

### flexible system with Nexos Intelligence (Nexos LPI, Nexos LSI)

Correct pump configuration is paramount to optimise operation. This requires the application of high variability levels and thus a flexible system. Integrated Nexos Intelligence flexibly actuates the external frequency converter.

Be it at a constant speed, external frequency specifications or automated Nexos LSI control modes, you can conveniently adapt the duty point.



A solution for every challenge

More Wilo solutions for your sewage pump station

#### Wilo-Flumen EXCEL

#### For mixing the pump sump

- → Low clogging rate and reliable operation thanks to optimised hydraulics
- → Low-wearing, thanks to the use of stainless steel investment-cast propellers with the lowest cavitation
- → A wide range of possible uses in diverse applications, even at high-interval running times
- → Reduction of the energy and operating costs thanks to a standard use of IE3 motors for the best possible thrust coefficient
- → High flexibility thanks to the most diverse installation options and wide range of accessories



#### Wilo-Rexa UNI

#### For using your sewage pump station flexibly

- → Excellent reliability thanks to corrosion–free hydraulics for universal application and various fluids
- → Easy installation thanks to its light weight, integrated capacitor at the single-phase motor and flange with integrated fixation
- → Optimum efficiency and operational safety thanks to its vortex hydraulics and smooth surfaces
- → Quick maintenance facilitated by direct access to the sealing chamber and pump housing
- → Long maintenance interval thanks to its double seal and a high volume sealing chamber





### Wilo-Services

## A full-service package for you as our partner

With Wilo as your partner, you cannot only be sure of choosing high-quality product solutions, but also of benefiting from a comprehensive, carefree package of individual services. This means that we reliably support you in every project phase from design and configuration, right through to commissioning and maintenance.

We don't want you to choose just any old solution – we want you to find the one that meets your exact requirements. As a result, we define your requirements with you before the purchase and, based on this, prepare the individual product solution that is most economical for you.

#### **BEFORE THE PURCHASE**

#### **DURING THE PURCHASE**

#### **AFTER THE PURCHASE**

#### We make the design and selection process simple for you

- → On-site support
- → Consulting support
- → Product selection
- → Select programmes
- → Installation drawings→ Documentation

### Get your purchase right with Wilo

- → Certification
- → Acceptance testing at the plant
- → Commissioning
- → Start-up

### We are here for you – even after the purchase

- → Customised, reliable maintenance concepts
- → Rapid repair service
- $\rightarrow$  Fast spare parts solutions
- → Efficiency check
- → Specific training courses



#### **Wilo-Financial Services**

We can help you with the financial implementation of your projects, and we'll gladly create a quotation specially tailored to your demands.

Consequently, you can invest in a future-proof solution – and ultimately even save money.



### Wilo Care Our comprehensive, full-service package

Our service offer at a fixed monthly rate for guaranteed operational reliability and cost certainty. Monthly reports keep you up to date on how your system is doing: system status, energy consumption, possible optimisations and pending maintenance intervals.



WILO SE
Nortkirchenstraße 100
44263 Dortmund
Germany
T+49 231 4102-0
F+49 231 4102-7363
wilo@wilo.com

Additional contact information can be found at www.wilo.com